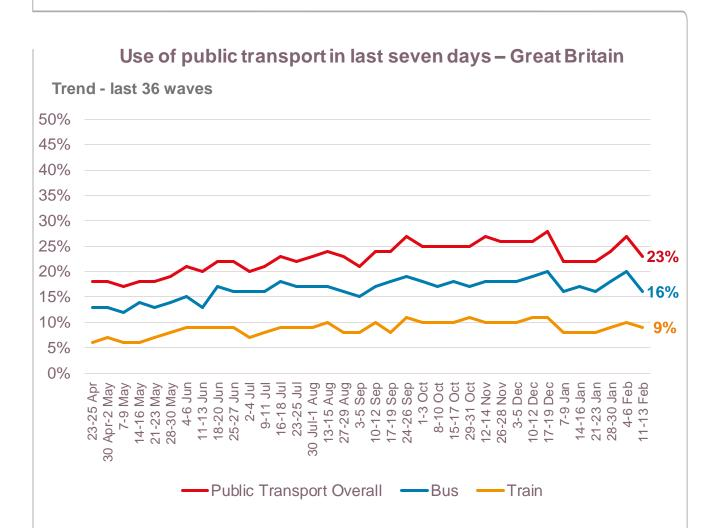


### **Travel during Covid-19**

Tracking research - wave 78
18 February 2022



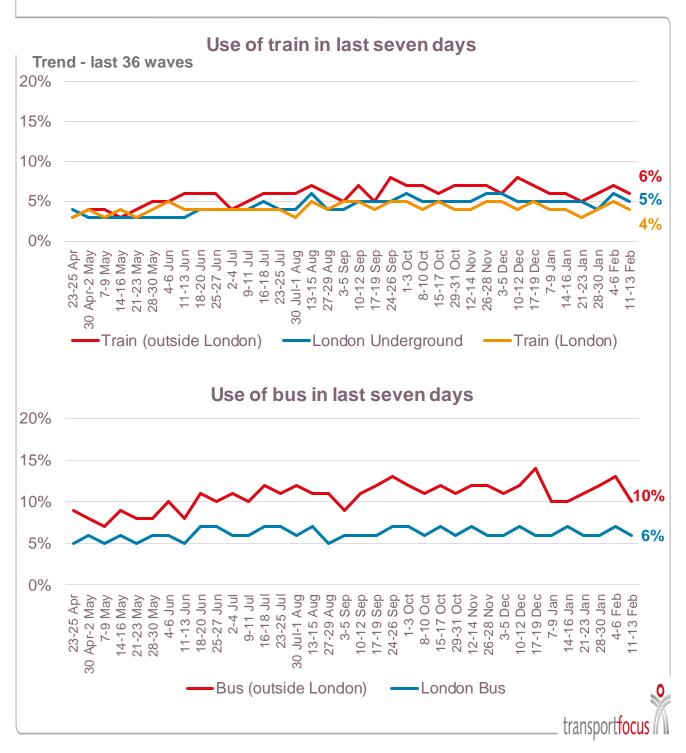
### Travel during Covid-19: omnibus wave 78 Decreasing proportions have used public transport



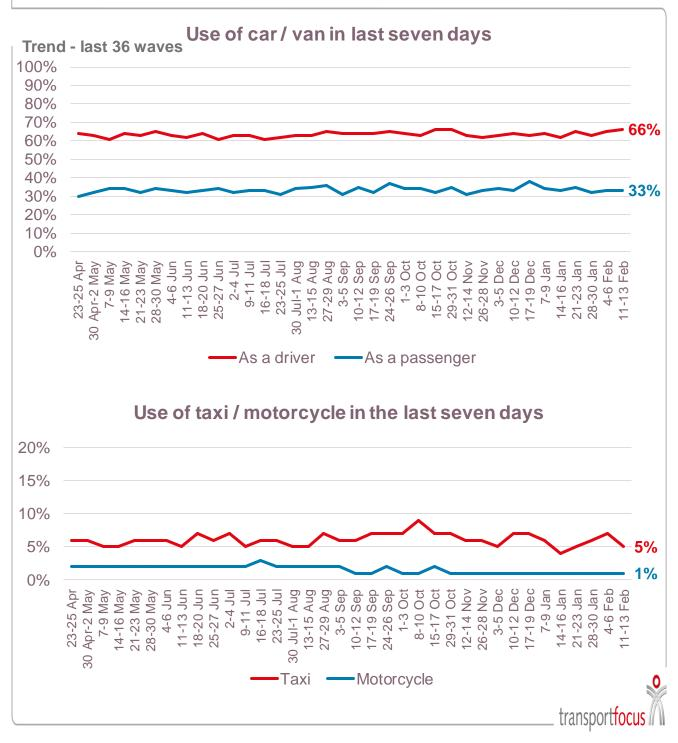


### **Travel during Covid-19: omnibus wave 78**

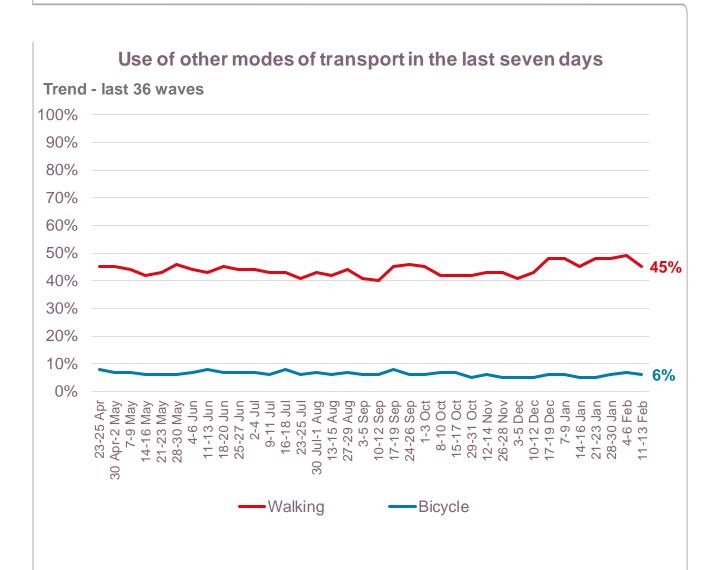
There has been a decrease in bus and train use both inside and outside London



### Travel during Covid-19: omnibus wave 78 Road use is relatively consistent



### Travel during Covid-19: omnibus wave 78 Nearly half made journeys on foot, while fewer have cycled





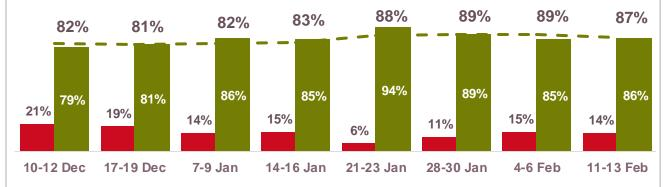
# Almost nine in ten of those making train journeys in the last seven days say that they felt safe doing so

Specifically in relation to coronavirus, how safe do you feel at the moment when using trains?

Base: All making journeys by train, W78 – 184



#### Trend - last eight waves



% Not very / Not at all safe

Very / Fairly safe

- % Very / Fairly safe - aggregated three-wave average



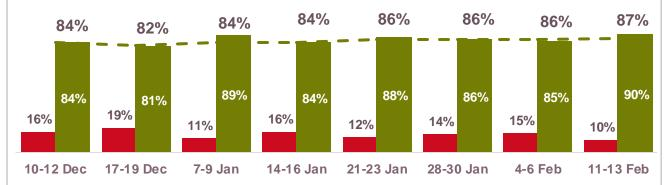
### Almost nine in ten of those making journeys by bus outside London in the last seven days say that they felt safe doing so

Specifically in relation to coronavirus, how safe do you feel at the moment when using buses?

Base: All making journeys by bus outside London, W78 – 223



#### Trend - last eight waves



- % Not very / Not at all safe
- Very / Fairly safe
- % Very / Fairly safe aggregated three-wave average



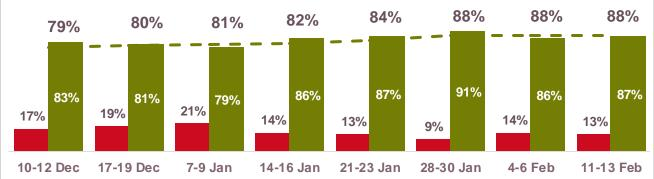
## Almost nine in ten of those making journeys by bus in London in the last seven days say that they felt safe doing so

Specifically in relation to coronavirus, how safe do you feel at the moment when using buses

Base: All making journeys by London Bus, W78 – 127



#### Trend - last eight waves



- % Not very / Not at all safe
- Very / Fairly safe
- % Very / Fairly safe aggregated three-wave average



### The majority who used a train or a bus in the last seven days say that they wore a face covering all the time on their journey

On your most recent train journey did you wear a face covering? Base: All making journeys by train (184)



■ Yes - all the time ■ Yes - some of the time (e.g. when it was busy) ■ No ■ Can't remember

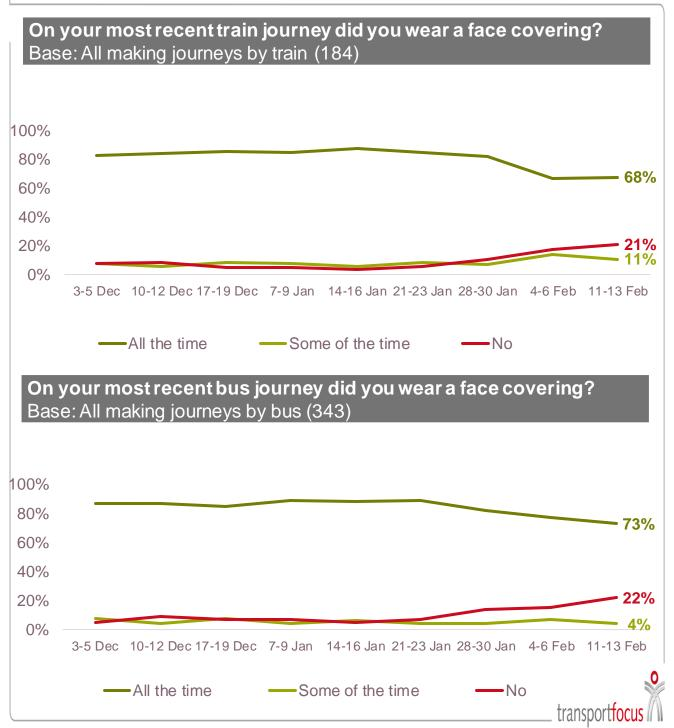
On your most recent bus journey did you wear a face covering? Base: All making journeys by bus (343)



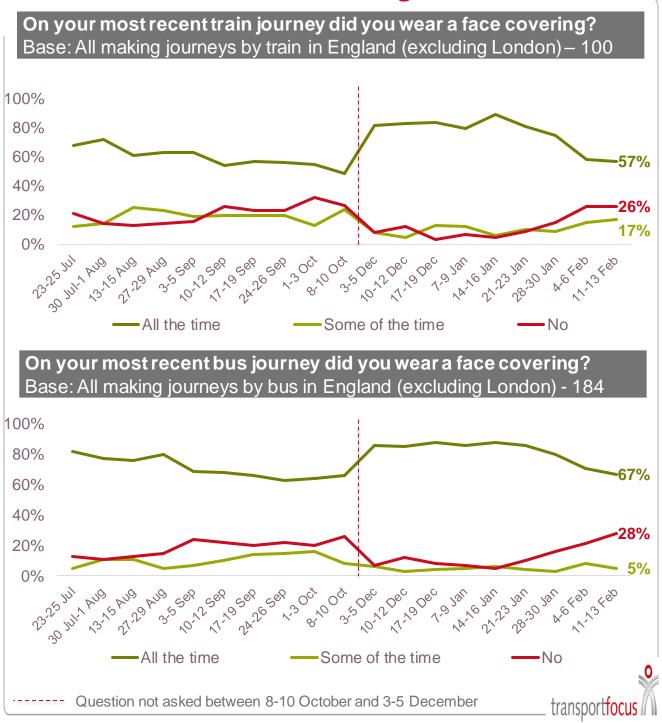
■ Yes - all the time ■ Yes - some of the time (e.g. when it was busy) ■ No ■ Can't remember



# There has been a decline in the proportion wearing face coverings on train and bus journeys



Among those using buses and trains in England (excluding London) around eight in ten wore a face covering on their last train journey, while seven in ten did so when using a bus



## Two thirds of those who have not used a train in the last seven days say that they would feel safe to do so

Specifically in relation to coronavirus, if you had to make a journey at the moment, how safe would you feel making a journey by train?

Base: All excluding those making journeys by train (1,821)



#### Trend - last twelve waves



Base: All who used trains regularly before March 2020, but have not done so in the last seven days (359)



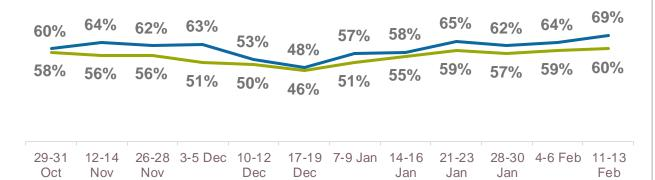
## Three in five of those who have not used a bus in the last seven days say they would feel safe to do so

Specifically in relation to coronavirus, if you had to make a journey at the moment, how safe would you feel making a journey by bus?

Base: All excluding those making journeys by bus (1,662)



#### **Trend - last twelve waves**

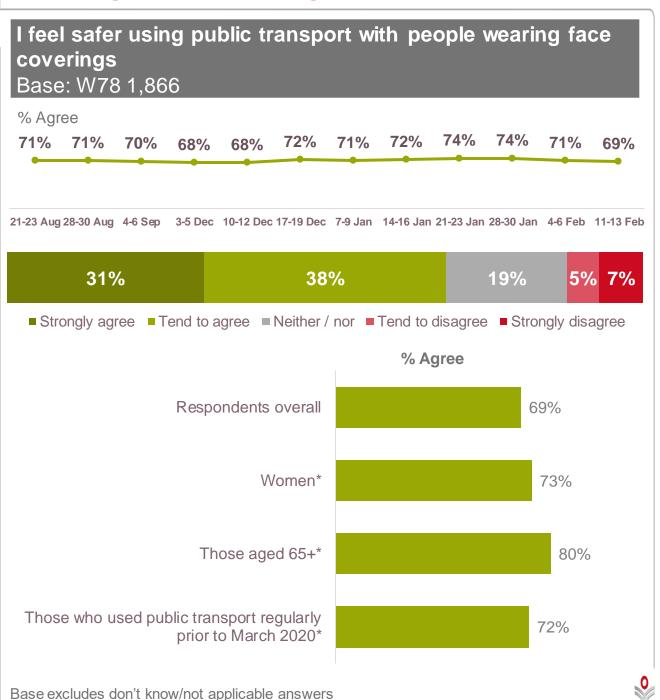


- —All who have not used a bus in the last seven days
- Those who used buses regularly prior to March 2020

Base: All who used buses regularly before March 2020, but have not done so in the last seven days (350)

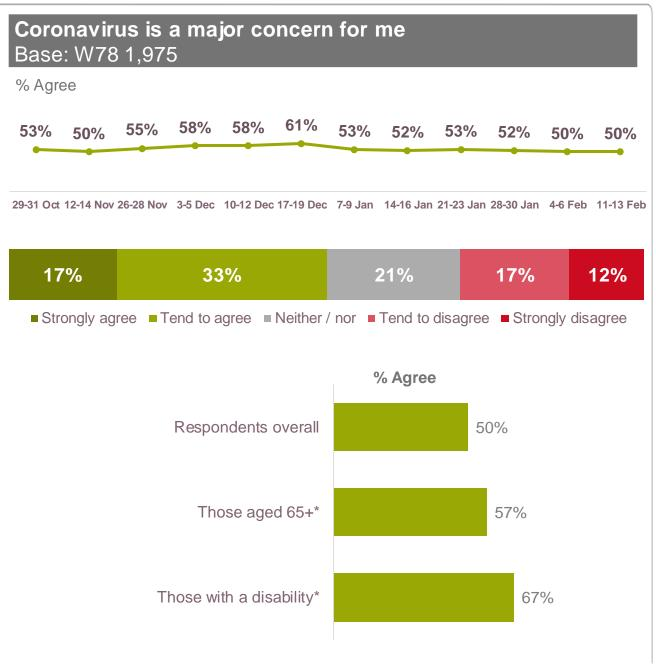


### Around three quarters say that they feel safer using public transport with people wearing face coverings



transportfocus

### For around half Coronavirus is a major concern. Those who have a disability are more likely than others to agree.

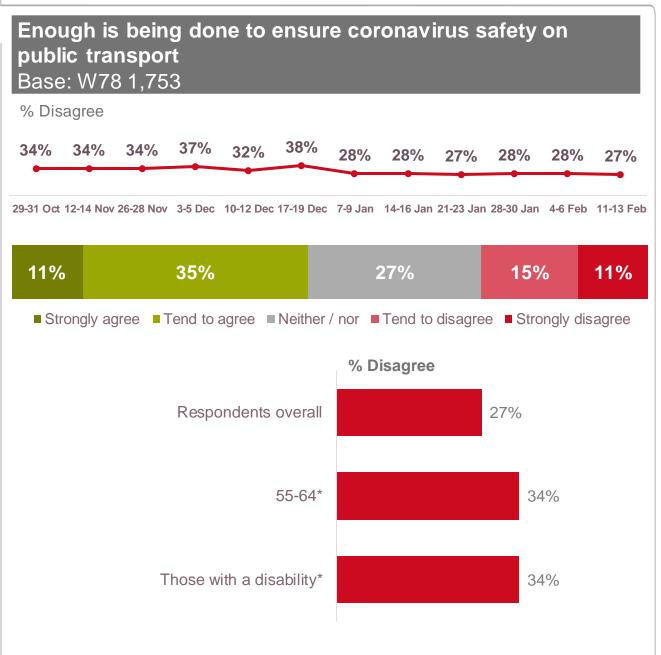


Base excludes don't know/not applicable answers

\* Denotes statistically significant difference from respondents overall



# Less than three in ten do not feel that enough is being done to ensure coronavirus safety on public transport

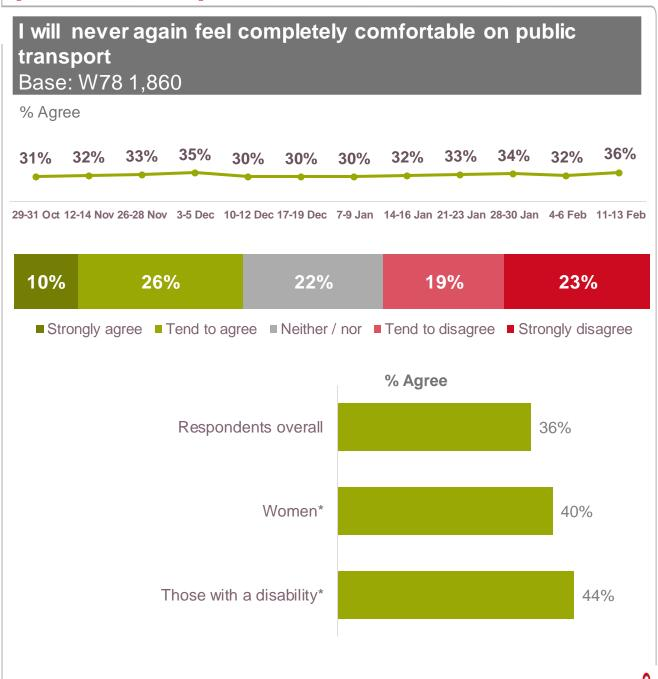




transportfocus

Base excludes don't know/not applicable answers

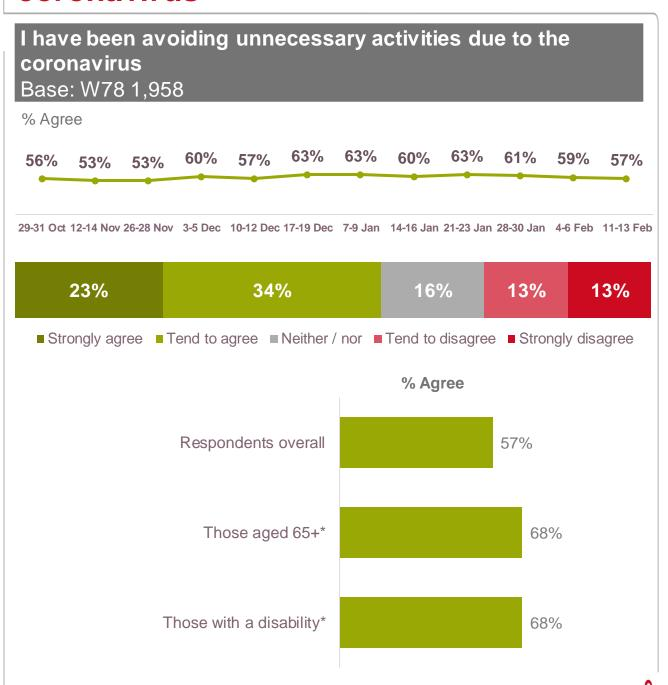
# Just over a third say that they will never again feel completely comfortable on public transport



transportfocus

Base excludes don't know/not applicable answers

### Three in five have been avoiding unnecessary activities due to the coronavirus



transportfocus

Base excludes don't know/not applicable answers

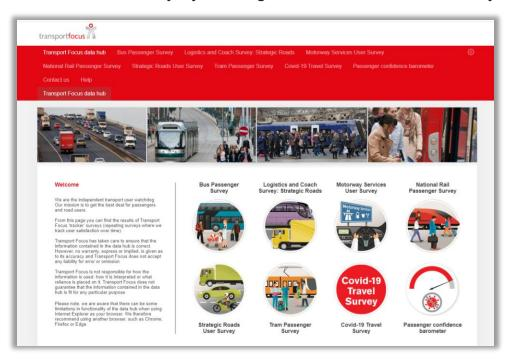
### **Transport Focus Data Hub**

All the results from this wave and previous waves of this research are available for your own analysis on the Transport Focus Data Hub.

The data is available for anyone to view at:

www.transportfocus.org.uk/data-hub

You can access the survey by clicking on 'Covid-19 Travel Survey'



#### Please note:

Data from new waves of the survey is uploaded and made available on each Friday morning. The survey may be unavailable on the hub on Thursday afternoon while the upload of new data takes place.



### Survey method and sample breakdown – week 78

- c.2000 online interviews per wave. Using Yonder Consulting omnibus.
- Nationally representative of Great British population not all respondents are passengers on public transport.
- Those who have provided a response are excluded from the subsequent wave of research.
- Fieldwork repeated every weekend. Wave 78 fieldwork: 11-13 February 2022
- The analysis of attitudinal questions excludes responses from those who don't have an opinion or who say that the question is not applicable to them.

#### Sample size by age groups and gender

	Total	18-24	25-34	35-44	45-54	55-64	65+	Male	Female
Wave 78	2,024	206	349	324	361	308	476	968	1,047

#### Sample size by region

	Scotland	North East	North West	Yorks & Humber	West Midlands	East Midlands		Eastern	London	South East	South West
Wave 78	163	88	227	174	180	162	98	210	265	283	174

