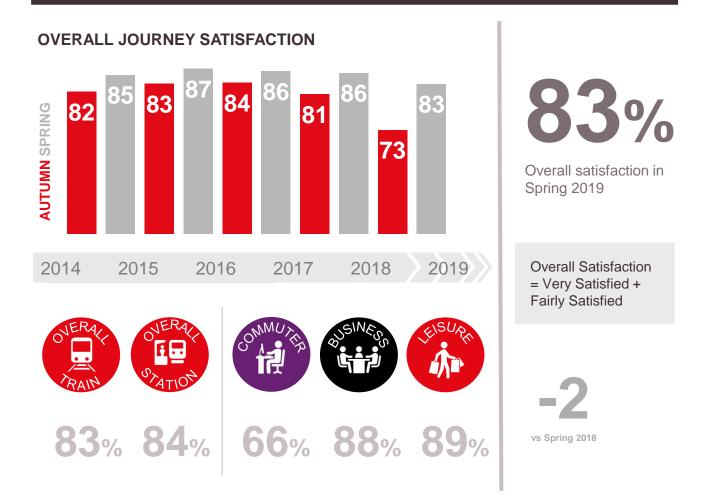
NATIONAL RAIL PASSENGER SURVEY SATISFACTION AT A GLANCE

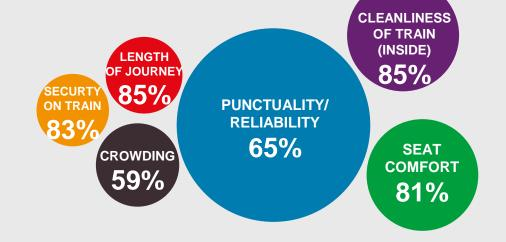
TransPennine Express SPRING 2019 This survey covers 1,053 TransPennine Express passengers



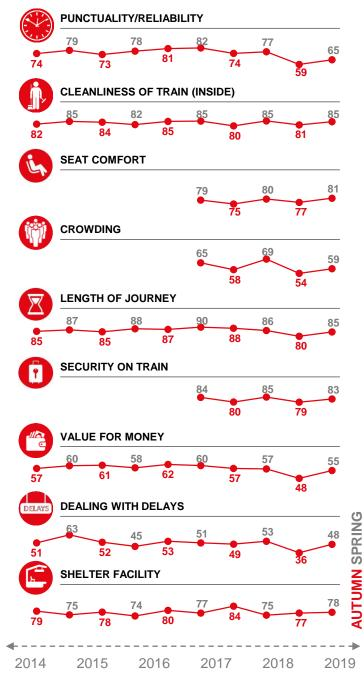


DRIVERS OF SATISFACTION % SATISFIED

Some factors have a greater influence on whether a passenger is satisfied with the overall journey than others. The size of the circle denotes relative importance of the top six drivers of satisfaction, so the biggest is the most important driver.



DRIVERS OF SATISFACTION OVER TIME



Displaying ranked importance where the key driver is greater than 3%



DRIVER IMPORTANCE