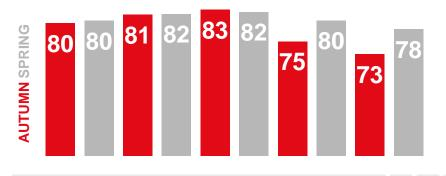
NATIONAL RAIL PASSENGER SURVEY SATISFACTION AT A GLANCE

South Western Railway SPRING 2019

This survey covers 2,216 South Western Railway passengers



OVERALL JOURNEY SATISFACTION



2014

2015

2016

2017

2018

2019

Overall Satisfaction = Very Satisfied + Fairly Satisfied

78%

Overall satisfaction in

Spring 2019







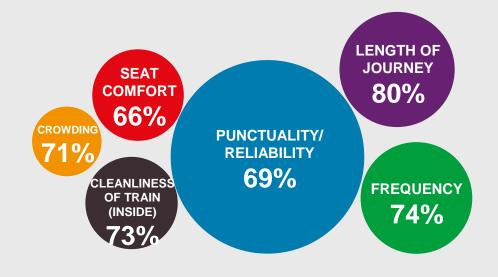
75% 74% 72% 82% 86%

vs Spring 2018


DRIVERS OF SATISFACTION

% SATISFIED

Some factors have a greater influence on whether a passenger is satisfied with the overall iourney than others. The size of the circle denotes relative importance of the top six drivers of satisfaction, so the biggest is the most important driver.



DRIVERS OF SATISFACTION OVER TIME



Displaying ranked importance where the key driver is greater than 3%